

UNISONIC TECHNOLOGIES CO., LTD

PA3211

Preliminary

CMOS IC

RAIL TO RAIL I/O, HIGH-SLEW-RATE OP AMP

DESCRIPTION

The UTC **PA3211** is an input/output rail-to-rail operational amplifier. This device can be operated on either a single supply varying from +3V to +5.5V or dual supply ranging from $\pm 1.5V$ to $\pm 2.75V$.

The UTC **PA3211** has a perfect AC performance with 6.5MHz bandwidth, $5.23V/\mu s$ slew rate.

The supply current for each amplifier of the UTC **PA3211** is only 500μ A that makes it suitable for low current consumption applications to control high current loads. Applications include audio amplification for computers, sound ports, sound cards and set-top boxes.

The UTC **PA3211** is generally applied in portable equipment, headphone driver, multimedia audio, battery-powered equipment, ASIC input or output amplifier, sensor amplifier, and low power/low voltage device.

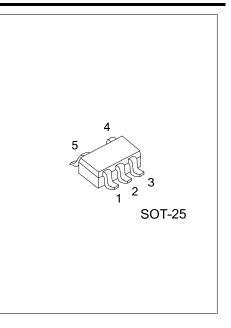
FEATURES

- * Single-Supply Operation: +3V ~ +5.5V
- * Input / Output Rail-to-Rail
- * Low Quiescent Current: 500µA @ 5V
- * With Low Input Current
- * 5.23V/µs High Slew Rate
- * High Output Driving Capacity
- * 6.5MHz High Gain-Bandwidth Product
- * 70dB High PSRR

ORDERING INFORMATION

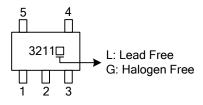
Ordering Number		Daakaga	Packing	
Lead Free Halogen Free		Package		
PA3211L-AF5-R	PA3211G-AF5-R	SOT-25	Tape Reel	

PA3211L-AF5-R (1)Packing Type (2)Package Type (3)Lead Free	 (1) R: Tape Reel (2) AF5: SOT-25 (3) G: Halogen Free, L: Lead Free
---	--

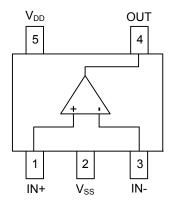


PA3211

MARKING INFORMATION



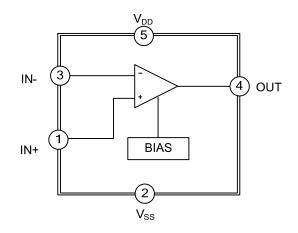
■ PIN CONFIGURATION



PIN DESCRIPTION

PIN NO.	PIN NAME	DESCRIPTION	
1	IN+	Positive differential input	
2	V _{SS}	Ground	
3	IN-	Negative differential input	
4	OUT	Output	
5	V _{DD}	Positive analog supply of the cell	

BLOCK DIAGRAM





ABSOLUTE MAXIMUM RATING

PARAMETER	SYMBOL	RATINGS	UNIT
All Other Pins		V_{SS} -0.3 ~ V_{DD} +0.3	V
Supply Voltage	$V_{DD} \sim V_{SS}$	6.5	V
Power Dissipation (T _A =25°C)	PD	520	mW
Junction Temperature	TJ	150	°C
Operating Temperature	T _{OPR}	-40 ~ +85	°C
Storage Temperature	T _{STG}	-65 ~ +160	°C

Note: Absolute maximum ratings are those values beyond which the device could be permanently damaged. Absolute maximum ratings are stress ratings only and functional device operation is not implied.

THERMAL DATA

PARAMETER	SYMBOL	RATINGS	UNIT
Junction to Ambient	θ _{JA}	240	°C/W

ELECTRICAL CHARACTERISTICS

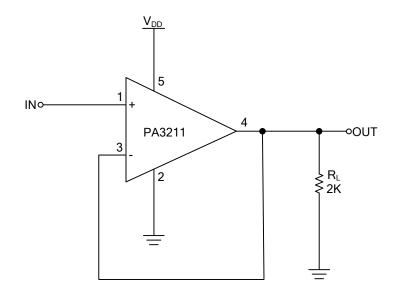
(V_{DD}=5V, V_{SS}=0V, T_A=25°C, C_L=10pF, R_L=1kΩ~V_{DD}/2, unless otherwise specified.)

PARAMETER	SYMBOL	TEST CONDITIONS	MIN	TYP	MAX	UNIT
Supplies						
Supply Voltage Range (Note)	V _{DD}		3		5.5	V
Supply Current	I _{DD}	No load		0.5	0.7	mA
Total Power Dissipation	P _{TOT}	No load		0.25	0.35	mW
DC Characteristics		_	_			
Input Offset Voltage	V _{I(OS)}			±15	±10	mV
Common Mode Voltage	V _{CM}	Inferred from CMRR test	0		5	V
Input Bias Current	IB			±1.5	±20	nA
Input Bias Current Offset	los			±1.5	±20	nA
Input Resistance	R _{IN}			1000		MΩ
Open Loop Gain	Av		85	95		dB
Maximum Output Current	lo	V _{OUT} =±V _{IN} x 90%	55	±66		mA
Output Voltage Swing High	V _{OH}	R _L =2kΩ	4.96	4.99		V
Output Voltage Swing Low	V _{OL}	R _L =2kΩ		0.012	0.04	V
Power Supply Rejection Ratio	PSRR	3V≤V _{DD} ≤5.5V	45	70		dB
Common-Mode Rejection Ratio	CMRR	V _{SS} ≤V _{CM} ≤V _{DD}	45	65		dB
AC Characteristics						
Gain-Bandwidth Product	GBWP	Open-loop, No load		6.5		MH_Z
Slew-Rate	SR	Measured from 10%~90% of $4V_{P-P}$ step, R _L =1k Ω , C _L =10pF		5.23		V/µs
Phase Margin	PM			60		deg
Maximum Output Power	Ι _Ο	THD<0.1%, R _L =16Ω		100		mA

Notes: Guaranteed by the Power-Supply Rejection Ratio (PSRR) test



TYPICAL APPLICATION CIRCUIT



UTC assumes no responsibility for equipment failures that result from using products at values that exceed, even momentarily, rated values (such as maximum ratings, operating condition ranges, or other parameters) listed in products specifications of any and all UTC products described or contained herein. UTC products are not designed for use in life support appliances, devices or systems where malfunction of these products can be reasonably expected to result in personal injury. Reproduction in whole or in part is prohibited without the prior written consent of the copyright owner. The information presented in this document does not form part of any quotation or contract, is believed to be accurate and reliable and may be changed without notice.

